# Effects of *Posidonia Oceanica* Beach-Cast on Germination, Growth and Nutrient Uptake of Coastal Dune Plants

# Silvia Del Vecchio<sup>1</sup>\*, Núria Marbà<sup>2</sup>, Alicia Acosta<sup>1</sup>, Clara Vignolo<sup>2</sup>, Anna Traveset<sup>2</sup>

1 Science Department, University of Rome 3, Rome, Italy, 2 Instituto Mediterráneo de Estudios Avanzados (CSIC-UIB), Esporles, Mallorca, Balearic Islands, Spain

#### Abstract

Seagrass meadows play an important role in marine ecosystems. A part of seagrass production is also exported to adjacent coastal terrestrial systems, possibly influencing their functioning. In this work we experimentally analyzed the effect of *Posidonia oceanica* beach-cast on plant germination, growth, and nutrient uptake of two plant species (*Cakile maritima* and *Elymus farctus*) that grow on upper beaches and fore dunes along the Mediterranean coasts. We compared plants growing in simple sand (control) with those growing in a substrate enriched with *P. oceanica* wrack (treatment) in laboratory. *P. oceanica* wrack doubled the N substrate pool and kept the substrate humid. Plants growing in the treated substrate grew faster, were twice as large as those growing in the control substrate, while tissues were enriched in N and P (*Cakile* by the 1.3 fold in N and 2.5 fold in P; *Elymus* by 1.5 fold in N and 2 fold in P). Our results suggest a positive effect of seagrass litter for the enhancing of dune species, highlighting its role for the conservation of coastal dune ecosystems.

Citation: Del Vecchio S, Marbà N, Acosta A, Vignolo C, Traveset A (2013) Effects of *Posidonia Oceanica* Beach-Cast on Germination, Growth and Nutrient Uptake of Coastal Dune Plants. PLoS ONE 8(7): e70607. doi:10.1371/journal.pone.0070607

Editor: Francesco de Bello, Institute of Botany, Czech Academy of Sciences, Czech Republic

Received March 12, 2013; Accepted June 21, 2013; Published July 23, 2013

**Copyright:** © 2013 Del Vecchio et al. This is an open-access article distributed under the terms of the Creative Commons Attribution License, which permits unrestricted use, distribution, and reproduction in any medium, provided the original author and source are credited.

**Funding:** This work was funded by the Spanish Ministry of Economy and Competitiveness (projects CGL2010-18759BOS to AT and MEDEICG, ref CTM2009-07013, to NM). The authors thank Florida International University for carrying out the nutrient concentration analysis and the isotope abundance. SV was supported by Roma Tre University fellowship for Research in foreign countries. The funders had no role in study design, data collection and analysis, decision to publish, or preparation of the manuscript.

Competing Interests: The authors have declared that no competing interests exist.

\* E-mail: sdelvecchio@uniroma3.it

# Introduction

Seagrasses grow along the coasts of all continents except Antarctica, where they form highly productive meadows [1] which carry out important coastal functions [2,3]. They enhance coastal biodiversity by providing a habitat to numerous species and a nursery for a multitude of vertebrates and invertebrates [4,5]. Seagrass meadows also stabilize the sea bed and protect the coastline from sea erosion [6]. In addition, they are hotspots for  $CO_2$  burial [7,8] and also represent the basis of trophic chains for adjacent marine and terrestrial ecosystems [9,10].

In the Mediterranean, the endemic species *Posidonia oceanica* (L.) Delile is the dominant seagrass, extending about 50.000 km<sup>2</sup> [11]. *P. oceanica* ranks among the longest-living, forming millenary clones [12], and is one of the slowest-growing organisms in the Biosphere [12,13]. This species is experiencing an overall decline throughout the Mediterranean basin due to local anthropogenic disturbances (e.g. [14,15]) and climate change [16]. Because its ecological role in marine and terrestrial ecosystems and slow recovery time-scale, *P. oceanica* deserves special management and conservation attention [3], as the inclusion of *P. oceanica* beds in the EC Habitat Directive 92/43/EEC demonstrated [17].

Part of *P. oceanica's* biomass production is washed up on the beaches where it accumulates, forming deposits up to a few meters high. It is well known that seagrass beach cast provides refuge and food for coastal terrestrial fauna [18–21]. There is some evidence that seagrass wrack also influences coastal vegetation systems [22], although the specific effect on dune plant species remains unclear.

Some authors support the hypothesis that *P. oceanica* wrack could be a source of N for coastal dune vegetation [22]. However, no studies have experimentally tested the specific response of beach and fore dune plants to substrate enrichment with P. oceanica wrack. By nutrient release and modifying the moisture of the substrate, seagrass wrack could influence plants during different stages of their life cycle. There is evidence that resource availability and drought constrain seed germination, seedling survival and establishment [23-25], leaf phenology (e.g. timing of leaf emergence), and plant growth rate and size [25-28]. Moreover, a fast - as opposed to slow - development during their early stages allows plants to acquire more resources and to increase their fitness [27,29]. Affecting early stages of plant development, marine wrack might enhance the fitness and productivity of coastal dune plants. Hence, seagrasses may play a key role in systems beyond the marine environment such as terrestrial coastal ecosystems (beach and fore dunes, [3,30]), particularly influencing plants during the early stage of their life-cycle.

*Cakile maritima* and *Elymus farctus* are among the most common species found in the upper beach (Habitat 1210) and the fore dune systems (Habitat 2110) in Mediterranean coastal areas [31,32]. They usually grow close to the coastline on the upper beach and fore dunes, and due to wind transport receive greater amounts of seagrass wrack where *P. oceanica* meadows are present.

Here, we experimentally quantify the effect of *P. oceanica* wrack on seed germination and seedling survival, plant growth, nutrient acquisition and soil moisture on *Cakile maritima* Scop. and *Elymus farctus* (Viv.) Runemark ex Melderis to demonstrate that *P. oceanica*  wrack contributes to enhance fitness and productivity of these target plant species. We do so by conducting a plant nursery experiment in order to avoid the influence of other environmental factors, and with seeds planted in a substrate (beach sand) enriched and not enriched with *P. oceanica* wrack.

### Methods

# Experimental design

In September 2009, we collected seeds of the annual Cakile maritima (hereafter referred as Cakile) and the perennial Elymus farctus (hereafter referred as Elymus) from the dune systems of Alcúdia Bay (north Mallorca, Balearic Islands, Western Mediterranean Sea). In the Mediterranean, *Cakile* is a typical upper beach species growing also on fore dunes while *Elymus* is a typical fore dune species [31,33]. In April 2010, we collected sand and P. oceanica wrack deposited on the beach adjacent to the same dune systems. No specific permits were required for the described field studies. The field location where we collected the experimental plant material is not privately-owned, nor does it belong to a marine reserve. The study did not involve endangered or protected species. Although P. oceanica beds are included in the EC Habitat Directive 92/43/EEC, we only used seagrass debris that accumulates on beaches. In natural conditions, due to wave action seagrass debris accumulates on the lower part of the beach where vascular plants are usually absent. As a consequence of sun and wind exposure seagrass debris dry and are then transported by winds to the upper beach and fore dunes. To mimic these field conditions the collected P. oceanica debris were dried at 60°C for 48 h and measured for weight and volume. We prepared a mixed substrate of sand (previously homogenized) and P. oceanica wrack in the volumetric proportion of 1:1. We estimated this proportion on the basis of field sampling. We collected sand and wrack in samples plots of 50 cm×50 cm, and 15 cm deep. The plots were located at different distances from the sea, from 10 m to 30 m, which corresponds to the distances at which the Cakile and Elymus communities are found in the study area. We measured the volume of sand and wrack in each sample. Then we calculated the mean volume of wrack and sand, and then the ratio between them. We observed that the proportion was about 1:1, thus we considered this proportion for the treated (wrack-enriched) substrate in the plant nursery experiment. We used simple beach sand as the control substrate and the sand-wrack mix as the treated substrate. Then, 100 seeds of each selected species were sown in individual pots with control substrate and another 100 seeds of each species in the wrack-enriched substrate. We planted the seeds at a soil depth of 3 cm. Pots were all the same size (20 cm of diameter). In order to have the same substrate in each, both substrates (the control as well as the wrack-enriched substrate) were mixed up before filling in the pots. We watered the pots on alternate evenings, with fresh water (simulating rain) and using the same water quantity (150 ml). The experiment was carried out in an experimental plant nursery outside IMEDEA in Mallorca during spring and summer of 2010. Both species were planted simultaneously, on 4 May 2010.

## Germination and growth

We recorded the number of sprouted seedlings as well as the number of dead seedlings for each species. We measured the time elapsed since sowing until seedling appearance (i.e. "Germination delay", in days) and the time elapsed until leaf appearance ("Timing of leaf emergence", in days). Moreover, we measured plant height on each seedling on alternate days, to investigate changes in height over time.

For each species, we went on monitoring the plants until no germination events occurred for 10 days consecutively. Thus, we assumed that no more plants would germinate. Germination lasted 12 weeks for Cakile and 9 weeks for Elymus. As a consequence, we monitored each Cakile seedling for 12 weeks and each Elymus seedling for 9 weeks. In this way, we monitored the plants until they reached the same phenological stage: Cakile plants had fruits, while *Elymus* plants had no flowers. At the end of the monitoring period of each seedling and before removing the plants, we measured final plant height (H max) and total number of leaves. Due to the fast growth of *Cakile*, at the end of the monitoring period, we were also able to measure mean leaf area, total number of buds and total number of fruits in this species. Successively, we removed the plants, dried them at 60°C for 24 hours and measured their total biomass and nutrient concentration (see below)

Since *Cakile* germinated from 12 May to 25 July, we removed the plants from 4 August to 17 October. *Elymus* germinated from 19 May to 11 July, thus we removed the plants from 21 July to 12 September. The experiment lasted 24 weeks for *Cakile* and 19 weeks for *Elymus*, make it possible to assess germination and growth of *Elymus* and the entire life cycle (i.e. from germination to fructification) of *Cakile*. The experiment, therefore, was conducted during the major growing season of both species.

#### Nutrient supply and water availability

We measured the concentration of N, C and P in ten dried samples of each species, and calculated the C/N ratio. To calculate the nutrient quantity provided by wrack, and to assess the differences from the control substrate, the nutrient concentration (N and P) and the C/N ratio of particulate material were also measured in control and wrack-enriched substrates before sowing (n = 10) as well as in *P. oceanica* wrack. Powdered samples were analyzed for C and N content using a CHN analyzer (Fisons NA1500). P content was determined by a dry-oxidation, acid hydrolysis extraction followed by a colorimetric analysis of phosphate concentration of the extract [35].

In order to determine whether *P. oceanica* wrack provided the N acquired by the experimental plants, as suggested by previous studies [22], we measured the isotopic abundance of <sup>15</sup>N in 10 selected plants harvested at the end of the experiment, as well as in control and wrack-enriched substrates and *P. oceanica* wrack at the beginning. We analyzed the isotope abundance of <sup>15</sup>N in dried ground sample material using a standard elemental analyzer isotope ratio mass spectrometer (EA-IRMS) procedure, as described by Fourqurean et al. [36]. The EA was used to combust the organic material and to reduce the formed gases into N<sub>2</sub>, which were measured on a Finnigan MAT Delta C IRMS in a continuous flow mode. Stable isotope abundances were expressed in the delta notation ( $\delta^{15}$ N), according to the equation  $\delta X = [(Rsample/Rstandard)-1] \times 10^3$ , where R is the corresponding ratio <sup>15</sup>N/<sup>14</sup>N and R<sub>standard</sub> was atmospheric N (air, N<sub>2</sub>).

Additionally, we monitored substrate moisture with a sensor (Theta Probe, type ML2x) in order to investigate if wrack in the substrate influences plant water availability. We measured substrate moisture daily, in the morning, during one entire week, in 18 control and 18 treated pots (9 for each species) in the plant nursery.

### Data analysis

In the case of germination, we first verified if *P. oceanica* wrack influenced germination percentage and seedling survival by means of Chi-square tests [37].

Table 1. Results of Monte Carlo F-test for two groups on growth parameters in Cakile and Elymus.

Germination (%)	Cakile maritima				Elymus farctus			
	Control 17	Treatment 15	_		Control 45	Treatment 37	_	
	Germination delay (days)	18.5	54.4	75.63**	1.06	35.1	59.8	57.18*
H max (cm)	30.73	61.3	13.07**	1.04	19.66	40.04	97.05*	1.04
Timing of leaf emergence (days)	15.7	8.6	5.02	1.07	12.17	10.52	3.87	1.01
Total leaves	9.94	22.77	29.33**	1.04	2.71	3.71	33.98*	1.01
Biomass (g)	0.22	0.53	12.15**	1.04	0.05	0.11	44.63*	1.01
$AGR_B (g day^{-1})$	0.003	0.009	58.3**	1.1	0.001	0.002	44.63*	1.01
AGR <sub>H</sub> (cm day <sup>-1</sup> )	0.34	0.68	54.85**	1.08	0.31	0.63	97.05*	1.04
RGR <sub>H</sub> (day <sup>-1</sup> )								
Week 1	0.17	0.15	0.6	1.06	0.22	0.24	1.37	1.03
Week 2	0.04	0.07	11.08	1.08	0.06	0.05	0.54	1.01
Week 3	0.01	0.05	20.93**	1.08	0.04	0.08	8.89*	1.01
Week 4	0.04	0.04	6.07	1.08	0.025	0.024	0.17	1.02
Week 5	0.04	0.07	3.91	1.05	0.02	0.02	0.03	1.02
Week 6	0.06	0.05	1.01	1.06	0.01	0.01	0.07	1.03
Week 7	0.07	0.03	7.08	1.07	0.02	0.02	0.93	1.03
Week 8	0.05	0.02	15.7**	1.07	0.02	0.01	0.15	1.01
Week 9	0.03	0.008	5.50	1.06	0.006	0.007	0.45	1.05
Week 10	0.01	0.003	4.09	1.06	-	-	-	-
Week 11	0.007	0.003	2.28	1.13	-	-	-	-
Week 12	0.005	0.002	1.29	1.02	-	-	-	-
Leaf area (cm²)	1.4	4.99	75.53**	1.08	-	-	-	-
Total buds	18.05	56.46	38.94**	1.08	-	-	-	-
Total fruit	5.86	12.84	21.87**	1.06	_	_	_	_

\*\*=*P*<0.002;

\*=*P*<0.003.

The critical *P*-value of 0.05 was corrected using a Bonferroni correction yielding a  $\alpha$  value of 0.002 in the case of *Cakile* and a  $\alpha$  value of 0.003 in the case of *Elymus*. doi:10.1371/journal.pone.0070607.t001

For each species, we calculated Absolute Growth Rate in height  $(AGR_H, cm day-1)$  and Absolute Growth Rate in biomass  $(AGR_B, g day-1)$  for the entire growth period as,

### $AGR = (X_2 - X_1)/\Delta t$

where  $X_2$  is either height or dry weight, respectively, of the plant at the end of the observation period and  $X_1$  is that at the beginning of the observation period. Relative Growth Rate (RGR<sub>H</sub>, day-1) at weekly intervals was defined as [34],

#### $RGRH = (lnH_2 - lnH_1)/\Delta t$

In order to highlight differences between control and treatment in germination delay, growth parameters (H max, timing of leaf emergence, total leaves, biomass, AGR<sub>H</sub>, AGR<sub>B</sub> and RGR<sub>H</sub> for each week, leaf area, total buds, total fruits) and nutrient content (N, P, C/N) as well as <sup>15</sup>N abundance in the plants and in substrate treatments, we adopted a null model approach. When we compared independent samples, all response variables proved to be non-normally distributed (assessed by Shapiro-tests and visual estimation, data not shown). We used a Monte Carlo *F*-test for two groups by performing matrix permutations, running separate analysis for each species [38]. We contrasted the observed *F* value with those simulated by  $3 \times 10^4$  random permutations. This number of permutations avoids algorithm biases [39]. *F* index was calculated for the original data as well as for the simulated matrix; results were then compared, calculating the probability (*P*) of the null hypothesis that the observed *F* index (*F*<sub>abs</sub>) was drawn at random from the distribution of the simulated *F* indexes (*F*<sub>exp</sub>). Non-random differences were assumed when P <sub>Fobs</sub>  $\geq$  Fexp  $\leq 0.05$ [40]. We applied the Bonferroni correction for multiple comparisons in interpreting the *P* values to reduce type I errors [37].

Furthermore, for each species we performed a linear mixed effect model (LME) to investigate whether changes in height over time were significantly different between control and treated plants. We used weekly values of the plant height as response variables, the presence of wrack (control vs treatment) and the time after germination (week number) as fixed factors. Individual plant identity was used as a random factor in the model in order to account for repeated measures on the same plant over time. If there is an effect of wrack on plant height over time, we expect to observe a significant interaction term of wrack × time.

Since substrate moisture levels can depend not only on the presence of wrack but also on the climatic conditions of the day, a General Linear Model (GLM) was used to determine the effects of both wrack and the day of measurement on substrate moisture in the pots.

All the statistical analyses were performed using Statistica for Windows (version 7.0), except the analyses of growth, nutrient and isotopes concentration data, which were performed using Ecosim 7.0 [38] and the LME, which was performed in the R statistical framework ("nlme" package).

#### Results

#### Influence on seed germination and seedlings survival

The presence of *P. oceanica* wrack did not influence final germination percentage and survival of seeds of either of the two species ( $\chi^2$  test: *P*>0.01). On average, seed germination was 16% in *Cakile* and 41% in *Elymus* (Table 1). However, wrack delayed germination time in both species (by two-fold in *Cakile* and three-fold in *Elymus*).

#### Effects on plant growth

Conversely to the effect on final germination, the presence of P. *oceanica* wrack did exert a significant positive effect on the growth parameters of both species (Table 1). Plants of *Cakile* and *Elymus* growing in wrack-enriched substrate were larger (in height and mass), developed a higher number of total leaves and exhibited higher AGR<sub>H</sub> and AGR<sub>B</sub> at the end of the experiment than did those growing in the control substrate. In both species, the fastest RGR<sub>H</sub> was observed during the third week of seedling development. In *Cakile*, seedlings growing in the control substrate during the eighth week. Individuals of this species growing in wrack-enriched substrate achieved a larger leaf area and a higher number of total buds and fruits than those growing in control substrate (Table 1).

In both *Cakile* and *Elymus* species, treated plants showed significant higher growth trajectories during the entire observation period (LME model; *Cakile*: wrack × time t-value<sub>358</sub> = 14.2; P < 0.001. *Elymus*: wrack × time t-value<sub>635</sub> = 20.3; P < 0.001).

#### Nutrient and moist conditions in experimental substrates

Posidonia oceanica wrack contained 0.66% (of dry weight) of N and 0.04% of P, and had a d<sup>15</sup>N of 4.37 ‰. The addition of wrack to the substrate enhanced N substrate pool (Figure 1). At the beginning of the experiment, N concentration in P. oceanica wrackenriched substrate was two-fold higher than in control substrate (Figure 1). Accordingly, C/N ratio was lower in wrack-enriched than in control substrate (Figure 1). Conversely, substrate enrichment with P. oceanica wrack did not enhance substrate phosphorous concentration (Figure 1). At the end of the experiment, N concentration decreased by 25% in treated substrate (Monte Carlo F-test for two groups; Cakile: pseudo-F = 13.3, P = 0.01; *Elymus*: pseudo-F = 10.8, P = 0.01; data not shown), whereas in control substrate it was not different from that before sowing in any of the experimental species (Monte Carlo Ftest for two groups; Cakile: pseudo-F = 0.04, P = 0.9; Elymus: pseudo-F = 3.2, P = 0.2). During the experiment, similar phosphorous substrate concentrations were maintained across species and treatments (Monte Carlo F-test for two groups; P>0.1 in any case; data not shown).

In particulate organic matter in wrack-enriched and control substrate the natural abundance of  $^{15}$ N was similar to that of *P*.

*oceanica* wrack (Figure 2), demonstrating that *P. oceanica* wrack was the N source in both experimental substrates.

Moisture was significantly influenced by the presence of *P. oceanica* wrack ( $F_{1,238}$  = 152.64; *P*<0.0001) with higher values in the treated pots. Even though these values depended on the day of measurement ( $F_{6,238}$  = 16.17; *P*<0.0001), the effect of wrack was much stronger.

## Contribution to plant nutrient uptake

The tissues of treated plants were N enriched when compared to those of control plants, since N concentration in plants of *Cakile* and *Elymus* growing on wrack-enriched substrate were 1.3 and 1.5 fold higher than those on control plants (Figure 3). As a consequence, plants growing in wrack-enriched substrate had a lower C/N ratio than those growing on control substrate (Figure 3). There were no differences in isotope abundance of <sup>15</sup>N in the plants growing in *P. oceanica* wrack enriched and control substrates (Figure 2). Plants of both species growing in wrack-enriched substrate had twice the amount of P found in plants growing in substrate control (Figure 3).

#### Discussion

# Influence of wrack on seed germination and seedlings survival

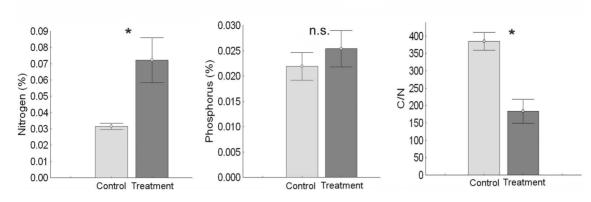
We found that P. oceanica wrack is related to the germination delay in both studied species even though the wrack exerted no influence on the final germination percentage. The seagrass wrack accumulated on the seashore is sea-water soaked, thus salty [10]. A possible explanation of the germination delay may be due to the high concentration of NaCl supplied by P. oceanica wrack to the substrate. Different authors have previously found that salt induces seed dormancy in psammophilous species [41,42]. In fact, this dormancy induction has been considered to be a mechanism to guarantee a higher seedling survival rate. Fresh water provided by rainfall leaches out the salt and allows germination, preventing seedlings from emerging during the dry and warm summers, characteristic of the Mediterranean climate [43,44]. Thus, our findings suggest that beach-cast P. oceanica material is a further control factor for the germination delay in beach and fore dune vegetation.

#### Influence of wrack on plant growth

Growth of the two species was significantly enhanced by the presence of *P. oceanica* wrack. On the whole, plants growing in wrack-enriched substrate grew faster and were bigger than those growing in control substrate. Despite the different growth rates and sizes of *Cakile* and *Elymus* species, plant size of both species responded similarly to *P. oceanica* wrack enrichment, developing individuals twice as large as those in control substrate.

*P. oceanica* wrack increased  $RGR_H$  during the third week of seedling growth in both species, endowing the plants with a better growth performance. Fast-growing plants, in fact, appear to gain more access to resources, are able to overcome substrate water deficiency and, consequently, begin a positive feedback mechanism of seedling establishment [27,28]. In particular, *Cakile* plants growing in wrack-enriched substrate underwent a rapid growth earlier than the control ones (week 3 vs week 8). As soon as seedlings achieve their fastest growth, plants are able to develop larger leaves and a higher number of flowers and fruits during their life span, so guaranteeing them a higher reproductive capacity [29].





**Figure 1. Substrate nutrient concentration before sowing.** Values are mean  $\pm$ 0.95 confidence interval (n = 5). The critical *P*-value of 0.05 was corrected using a Bonferroni correction yielding a  $\alpha$  value of 0.01. \* =*P*<0.01; n.s., not significant. doi:10.1371/journal.pone.0070607.g001

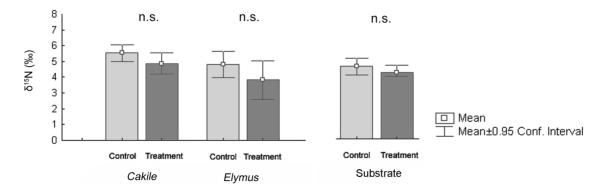
#### The contribution of wrack to nutrient and water supply

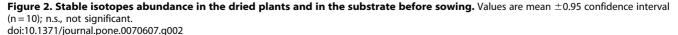
Our results support the hypothesis that wrack influences dune species through the direct provision of nutrients, while also helping to prevent substrate water loss.

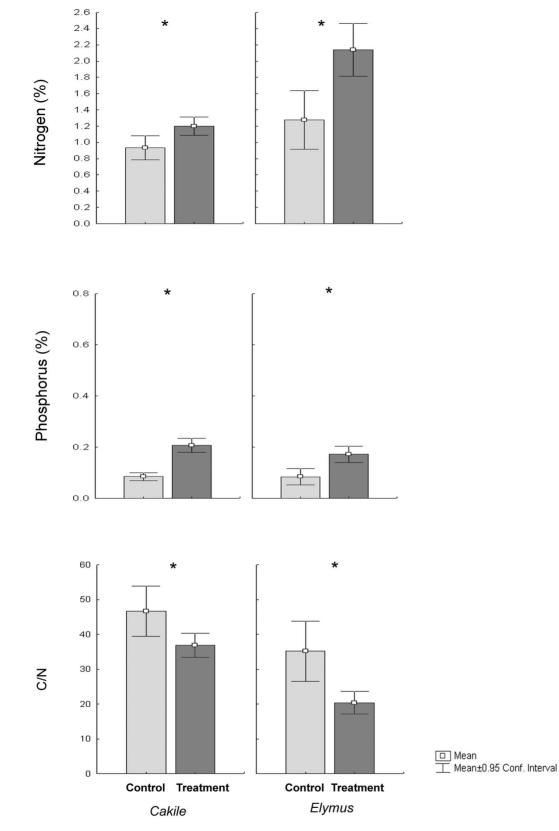
Wrack-enriched substrate had higher N content and a lower C/ N ratio compared to simple sand (control). In the wrack-enriched substrate, besides a higher nutrient availability, it is also possible that plant nutrient uptake was facilitated according to the different substrate conditions. It is well known that plant nutrient uptake depends on the substrate microbial activity levels: the higher the activity levels, the faster is the organic matter decomposition, and hence the more rapid the nutrients availability [45-48]. Since a greater microbial activity occurs when the C/N ratio in the substrate is low and the beach cast wrack is metabolically very active [10,45,48], it is likely that the microbial activity was higher in the treated substrate compared to the control, promoting in this way a higher nutrient uptake. A high microbial activity in the substrate can reduce the substrate pH values, through the release of intense  $CO_2$  fluxes [10]. Consequently, the substrate of coastal dunes, which is typically alkaline, could have reached neutral pH values through the addition of organic matter [49-51]. The substrate pH is a further factor that controls nutrient assimilation; in particular, P uptake is known to be favored in neutral conditions [52]. Thus, in the wrack-enriched substrate, it is likely that plant nutrient uptake was enhanced by both a higher microbial activity and a decay in substrate pH. This hypothesis, however, needs to be experimentally confirmed in future studies.

The higher N content in *Cakile* and *Elymus* probably stimulated plant growth as N availability controls the rate of photosynthesis [53]. In fact, in a previous study on *Cakile* and *Salsola kali*, the addition of N in the substrate increased concentration of N in the plant tissues' photosynthetic ability [53]. In the treated plants of both species we found a lower C/N ratio, suggesting that treated plant incorporated more N in relation to C. A low C/N ratio in the plant tissues indicates that plants are not N-depleted [54]. Our results suggest that control plants suffered N deficiency if compared to treated plants: this further supports the hypothesis that in nutrient poor habitats, such as sandy coasts, *P. oceanica* wrack could be an important source of N for the vegetation of both beach and fore dune.

We observed no increment in P in treated substrate, although we did find significant higher concentration of P in *Cakile* and *Elymus* which grew in the wrack-enriched substrate. P is a limiting element in coastal dune systems [55]; because P concentration in seagrass leaves is almost one order of magnitude lower than that of N [56], P release was much lower than that of N. However, the P enrichment of treated plant tissues suggests that in the absence of *P. oceanica* wrack, availability of this nutrient might limit dune plant growth. *P. oceanica* wrack, therefore, also enhanced P availability or at least indirectly favored its assimilation, probably due to an







Effects of P. oceanica Beach-Cast on Dune Plants

Figure 3. Plant nutrient concentration for each of the two study species for control and treated plants. Values are mean  $\pm 0.95$  confidence interval (n = 10) The critical *P*-value of 0.05 was corrected using a Bonferroni correction yielding a  $\alpha$  value of 0.01. \**P*<0.01; n.s., not significant. doi:10.1371/journal.pone.0070607.g003

PLOS ONE | www.plosone.org

The findings that  $^{15}$ N abundance in plants growing in wrackenriched and in control substrates was similar reveals that seagrass litter was the main source of N acquired by *Cakile* and *Elymus*. Despite the control substrate not being experimentally enriched with *P. oceanica* wrack, its isotopic N abundance at the beginning of the experiment was similar to that of wrack-enriched substrate as well as that of the *P. oceanica* wrack itself. This finding confirms that, even at low concentration, the particulate N present in the control substrate originated from *P. oceanica* debris.

The presence of wrack in the substrate can ameliorate physical stress by increasing the moisture [57]; our results further suggest that besides nutrients, treated plants seem to benefit from indirect higher water availability. Thus, *P. oceanica* influences dune vegetation not only by providing it with nutrients but also by preventing substrate aridity.

#### Final considerations and conservation perspectives

Coasts represent the boundary where marine and terrestrial environments meet. These environments are linked through the transfer of energy and nutrients [58]. Sandy beaches are dynamic harsh environments, nutrient poor and exposed to extreme environmental conditions [10,59,60]. Our results show that the accumulation of wrack on beaches influence not only terrestrial animal species [5,61,62], but also the primary production of beach and fore dune vegetation.

Our results provide strong evidence that the presence of *P. oceanica* wrack enhances plant growth of species growing in the upper beach as well as in the fore dune; the wrack fertilizes the

### References

- Duarte CM, Chiscano CL (1999) Seagrass biomass and production: a reassessment. Aquatic Botany 65: 159–174.
- Hemminga M, Duarte CM (2000) Seagrass ecology. Cambridge (United Kingdom): Cambridge University Press.
- Barbier EB, Hacker SD, Kennedy C, Koch EW, Stier AC, et al. (2011) The value of estuarine and coastal ecosystem services. Ecological Monographs 81: 169–193.
- Carlton JT, Hodder J (2003) Maritime mammals: terrestrial mammals as consumers in marine intertidal communities. Marine Ecology-Progress Series 256: 271–286.
- Dugan JE, Hubbard DM, McCrary MD, Pierson MO (2003) The response of macrofauna communities and shorebirds to macrophyte wrack subsidies on exposed sandy beaches of southern California. Estuarine Coastal and Shelf Science 58: 25–40.
- Larkum AWD, Orth, RJ Duarte CM (2006) Seagrasses: Biology, Ecology and Conservation. The Netherlands: Springer.
- Duarte CM, Marbà N, Gacia E, Fourqurean JW, Beggins J, et al. (2010) Seagrass community metabolism: Assessing the carbon sink capacity of seagrass meadows. Global Biogeochemical Cycles 24.
- Fourqurean JW, Duarte CM, Kennedy H, Marbà N, Holmer M, et al. (2012) Seagrass ecosystems as a globally significant carbon stock. Nature Geoscience 5: 505–509.
- Cardona L, Revelles M, Sales M, Aguilar A, Borrell A (2007) Meadows of the scagrass *Posidonia oceanica* are a significant source of organic matter for adjoining ecosystems. Marine Ecology-Progress Series 335: 123–131.
- Coupland GT, Duarte CM, Walker DI (2007) High metabolic rates in beach cast communities. Ecosystems 10: 1341–1350.
- Bethoux JP, Copinmontegut G (1986) Biological fixation of atmospheric nitrogen in the mediterranean-sea. Limnology and Oceanography 31: 1353– 1358.
- Arnaud-Haond S, Duarte CM, Diaz-Almela E, Marbà N, Sintes T, et al. (2012) Implications of Extreme Life Span in Clonal Organisms: Millenary Clones in Meadows of the Threatened Seagrass *Posidonia oceanica*. Plos One 7.
- Marbà N, Duarte CM, Cebrian J, Gallegos ME, Olesen B, et al. (1996) Growth and population dynamics of *Posidonia oceanica* on the Spanish Mediterranean coast: Elucidating seagrass decline. Marine Ecology Progress Series 137: 203– 213.
- Marbà N, Duarte CM, Diaz-Almela E, Terrados J, Alvarez E, et al. (2005) Direct evidence of imbalanced seagrass (*Posidonia oceanica*) shoot population dynamics in the Spanish Mediterranean. Estuaries 28: 53–62.

substrate and keeps it moist, while also favoring plants nutrient uptake. In addition, we can now hypothesize that the presence of wrack on beaches, because of its function in enhancing sand humidity, helps to reduce soil aridity, a phenomenon expected to increase due to climate changes in the Mediterranean [63]. These positive effects of *P. oceanica* wrack on species growth should be taken into account when planning conservation measures for dune ecosystems.

Many coastal areas depend on the income derived from recreational use of beaches, which attract many visitors especially during the summer months [64,65]. Our results demonstrate that the ecological functioning of the beaches and adjacent dunes may also depend on the seagrass beach cast deposits, these unfortunately being often removed to increase the beaches' appeal to holyday-makers [66]. In light of seagrass wrack's influence on coastal ecosystems and of the benefits on coastal plants, such beach-cast wrack removal represents a further negative impact on these highly already endangered ecosystems, further hindering these ecosystems' long term preservation.

#### Acknowledgments

We thank Riccardo Santoro for helpful comments that improved the quality of this manuscript.

### **Author Contributions**

Conceived and designed the experiments: SDV AA NM AT. Performed the experiments: SDV CV. Analyzed the data: SDV NM. Wrote the paper: SDV NM AA AT.

- Waycott M, Duarte CM, Carruthers TJB, Orth RJ, Dennison WC, et al. (2009) Accelerating loss of seagrasses across the globe threatens coastal ecosystems. Proceedings of the National Academy of Sciences of the United States of America 106: 12377–12381.
- Marbà N, Duarte CM (2010) Mediterranean warming triggers seagrass (*Posidonia oceanica*) shoot mortality. Global Change Biology 16: 2366–2375.
- EEC (1992) Council Directive 92/43/EEC on the Conservation of Natural Habitats and of Wild Fauna and Flora. Official Journal of the European Communities No L206 of 22 July 1992.
- Buck TL, Breed GA, Pennings SC, Chase ME, Zimmer M, et al. (2003) Diet choice in an omnivorous salt-marsh crab: different food types, body size, and habitat complexity. Journal of Experimental Marine Biology and Ecology 292: 103–116.
- Ince R, Hyndes GA, Lavery PS, Vanderklift MA (2007) Marine macrophytes directly enhance abundances of sandy beach fauna through provision of food and habitat. Estuarine Coastal and Shelf Science 74: 77–86.
- Lewis TL, Mews M, Jelinski DE, Zimmer M (2007) Detrital subsidy to the supratidal zone provides feeding habitat for intertidal crabs. Estuaries and Coasts 30: 451–458.
- Colombini I, Mateo MA, Serrano O, Fallaci M, Gagnarli E, et al. (2009) On the role of *Posidonia oceanica* beach wrack for macroinvertebrates of a Tyrrhenian sandy shore. Acta Oecologica-International Journal of Ecology 35: 32–44.
- Cardona L, García M (2008) Beach-cast seagrass material fertilizes the foredune vegetation of Mediterranean coastal dunes. Acta Oecologica-International Journal of Ecology 34: 97–103.
- Fenner M (2000) Seeds: the ecology of regeneration in plant communities. Wallingford, UK: CABI Publishing.
- Atia A, Debez A, Barhoumi Z, Smaoui A, Abdelly C (2009) ABA, GA(3), and nitrate may control seed germination of *Crithmum maritimum* (Apiaceae) under saline conditions. Comptes Rendus Biologies 332: 704–710.
- 25. Liu HL, Shi X, Wang JC, Yin LK, Huang ZY, et al. (2011) Effects of sand burial, soil water content and distribution pattern of seeds in sand on seed germination and seedling survival of Eremosparton songoricum (Fabaceae), a rare species inhabiting the moving sand dunes of the Gurbantunggut Desert of China. Plant and Soil 345: 69–87.
- Sun SC, Jin DM, Li RJ (2006) Leaf emergence in relation to leaf traits in temperate woody species in East-Chinese Quercus fabri forests. Acta Oecologica-International Journal of Ecology 30: 212–222.
- Mangla S, Sheley RL, James JJ, Radosevich SR (2011) Intra and interspecific competition among invasive and native species during early stages of plant growth. Plant Ecology 212: 531–542.

- 28. Pinto JR, Marshall JD, Dumroese RK, Davis AS, Cobos DR (2012) Photosynthetic response, carbon isotopic composition, survival, and growth of three stock types under water stress enhanced by vegetative competition. Canadian Journal of Forest Research-Revue Canadienne De Recherche Forestiere 42: 333–344.
- Sun SC, Frelich LE (2011) Flowering phenology and height growth pattern are associated with maximum plant height, relative growth rate and stem tissue mass density in herbaceous grassland species. Journal of Ecology 99: 991–1000.
- Peñuelas J, Sardans J, Rivas-Ubach A, Janssens IA (2012) The human-induced imbalance between C, N and P in Earth's life system. Global Change Biology 18: 3–6.
- Feola S, Carranza ML, Schaminee JHJ, Janssen JAM, Acosta ATR (2011) EU habitats of interest: an insight into Atlantic and Mediterranean beach and foredunes. Biodiversity and Conservation 20: 1457–1468.
- 32. European Commission DE (2007) Interpretation manual of European Union habitats. EUR 27, Brussels, BE.
- Acosta A, Blasi IC, Carranza ML, Ricotta C, Stanisci A (2003) Quantifying ecological mosaic connectivity and hemeroby with a new topoecological index. Phytocoenologia 33: 623–631.
- McGraw JB, Garbutt K (1990) Demographic growth analysis. Ecology 71: 1199–1204.
- Fourqurean JW, Zieman JC, Powell GVN (1992) Phosphorus limitation of primary production in florida bay - evidence from C-N-P ratios of the dominant seagrass *Thalassia-testudinum*. Limnology and Oceanography 37: 162–171.
- Fourqurean JW, Marbà N, Duarte CM, Diaz-Almela E, Ruiz-Halpern S (2007) Spatial and temporal variation in the elemental and stable isotopic content of the seagrasses *Posidonia oceanica* and *Cymodocea nodosa* from the Illes Balears, Spain. Marine Biology 151: 219–232.
- Sokal RR, Rohlf FJ (1995) Biometry. 3<sup>rd</sup> ed. ed. NewYork: WH Freeman and Company.
- Gotelli NJ, Entsminger GL (2007) EcoSim: null models software for ecology. Version 7. Jericho, VT, US: Acquired Intelligence Inc.&Kesey- Bear.
- Lehsten V, Harmand P (2006) Null models for species co-occurrence patterns: assessing bias and minimum iteration number for the sequential swap. Ecography 29: 786–792.
- Gotelli NJ, Graves GC (1996) Null models in ecology. Washington DC: Smithsonian Institution Press.
- Del Vecchio S, Mattana E, Acosta ATR, Bacchetta G (2012) Seed germination responses to varying environmental conditions and provenances in *Crucianella* maritima L., a threatened coastal species. Comptes Rendus Biologies 335: 26–31.
- Debez A, Ben Hamed K, Grignon C, Abdelly C (2004) Salinity effects on germination, growth, and seed production of the halophyte *Cakile maritima*. Plant and Soil 262: 179–189.
- Scippa GS, Petrollini E, Trupiano D, Rocco M, Falco G, et al. (2011) Dormancy of *Medicago marina* (L.) seed. Environmental and Experimental Botany 72: 320– 329.
- Maun MA (1994) Adaptations enhancing survival and establishment of seedlings on coastal dune systems. Vegetatio 111: 59–70.
- Lincoln DE, Couvet D, Sionit N (1986) Response of an insect herbivore to host plants grown in carbon-dioxide enriched atmospheres. Oecologia 69: 556–560.
- Qiu S, McComb AJ, Bell RW, Davis JA (2003) Nutrient response to soil and litter metabolic activity in a transect across a seasonal wetland. Marine and Freshwater Research 54: 243–252.

- Qiu S, McComb AJ, Bell RW, Davis JA (2005) Response of soil microbial activity to temperature, moisture, and litter leaching on a wetland transect during seasonal refilling. Wetlands Ecology and Management13.
- Montagnoli A, Di Iorio A, Ceriani RM, Scippa GS, Chiatante D (2010) Root seasonal pattern, spatial distribution, and C:N ratio of matgrass pasture (*Nardus* stricta L.) in the Lombardy Prealps. Plant Biosystems 144: 463–470.
- McLachlan A, Brown AC (2006) The Ecology of Sandy Shores. Burlington, MA, USA: Academic Press. 373.
- Fenu G, Carboni M, Acosta A, Bacchetta G (2012) Environmental factors influencing coastal vegetation pattern: new insights from the Mediterranean basin. Folia Geobotanica: 1–16.
- Rodriguez-Echeverria S, Crisostomo JA, Nabais C, Freitas H (2009) Belowground mutualists and the invasive ability of *Acacia longifolia* in coastal dunes of Portugal. Biological Invasions 11.
- Marschner P, Solaiman Z, Rengel Z (2005) Growth, phosphorus uptake, and rhizosphere microbial-community composition of a phosphorus-efficient wheat cultivar in soils differing in pH. Journal of Plant Nutrition and Soil Science 168: 343–351.
- Pakeman RJ, Lee JA (1991) The ecology of the strandline annuals *Cakile maritima* and *Salsola kali*.
  The role of nitrogen in controlling plant performance. Journal of Ecology 79: 155–165.
- 54. Keddy PA (2007) Plants and vegetation: Cambridge University Press.
- Lammerts EJ, Pegtel DM, Grootjans AP, van der Veen A (1999) Nutrient limitation and vegetation changes in a coastal dune slack. Journal of Vegetation Science 10: 111–122.
- Duarte CM (1990) Seagrass nutrient content. Marine Ecology-Progress Series 67: 201–207.
- Chapman MG, Roberts DE (2004) Use of seagrass wrack in restoring disturbed Australian saltmarshes. Ecological Management and Restoration 5: 183–190.
- Polis GA, Anderson WB, Holt RD (1997) Towards an integration of landscape and food web ecology: the dynamics of spatially subsidized food webs. Annual Review in Ecology and Systematics 28: 289–316.
- Shumway SW (2000) Facilitative effects of a sand dune shrub on species growing beneath the shrub canopy. Oecologia 124: 138–148.
- Kachi N, Hirose T (1983) Limiting nutrients for plant growth in coastal sand dune soils. J Ecol 71: 937–944.
- Heck KL, Carruthers TJB, Duarte CM, Hughes AR, Kendrick G, et al. (2008) Trophic Transfers from Seagrass Meadows Subsidize Diverse Marine and Terrestrial Consumers. Ecosystems 11: 1198–1210.
- Colombini I, Chelazzi L (2003) Influence of marine allochthonous input on sandy beach communities. Oceanography and Marine Biology, Vol 41 41: 115– 159.
- Intergovernmental Panel on Climate Change (IPCC) (2007) IPCC Fourth assessment report. Working Group 1 Report 'The Physical Science Basis'.
- Houston JA Edmondson SE, Rooney PJ (2001) Coastal dune management: shared experience of European conservation practice. Liverpool: University Press.
- Curr RHF, Koh A, Edwards E, Williams AT, Davies P (2000) Assessing anthropogenic impact on Mediterranean sand dunes from aerial digital photography. J Coast Conservation 6: 15–22.
- De Falco G, Simeone S, Baroli M (2008) Management of beach-cast *Posidonia* oceanica seagrass on the island of Sardinia (Italy, Western Mediterranean). Journal of Coastal Research 24: 69–75.