## ARB GUIDE TO UPDATE LTP TAXONOMY - LTP TEAM 13.12.21

This is a guide to update the LTP taxonomy of databases downloaded before September 2021 (e.g. LTP\_04\_2021 and LTP\_09\_2021) using ARB.

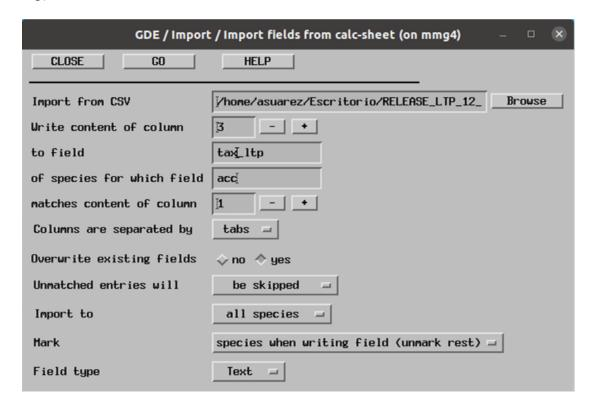
## 1/ Download the LTP\_12\_2021.csv file from https://imedea.uib-csic.es/mmg/ltp/

This file is organized as follows:

| Column | Field          | Definition                                 |
|--------|----------------|--|
| 1      | acc            | Accession number                           |
| 2      | fullname_ltp   | Species names (checked against LPSN)       |
| 3      | tax_ltp        | Taxonomic hierarchy (checked against LPSN) |
| 4      | tax_status_ltp | Taxonomic status of the fullname_ltp entry |
| 5      | type_ltp       | Type species giving the name to the genus  |
| 6      | sp_name_LPSN   | Correct species name according to LPSN     |
| 7      | tax_LPSN       | Taxonomic hierarchy according to LPSN      |

2/ Open your database with ARB and go to File → Import → Import fields from calc-sheet

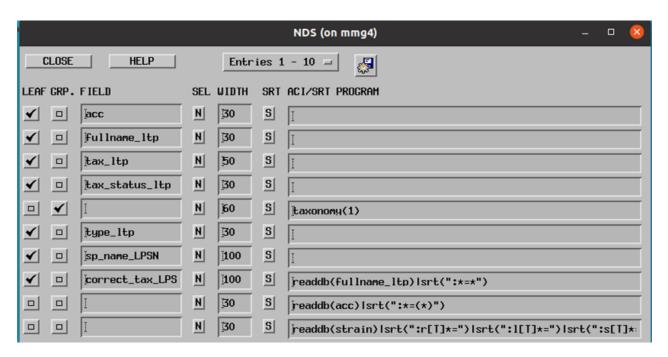
The following window will pop up and must be competed as follows to update the LTP Taxonomy field (tax\_ltp)



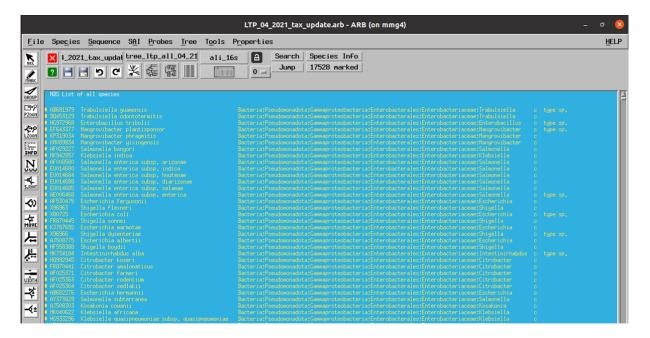
Follow the same steps to update all the LTP fields listed in the table as the information may have been also updated.

## ARB GUIDE TO UPDATE LTP TAXONOMY - LTP TEAM 13.12.21

3/ Check that the changes have been updated. Go to *Tree* → *NDS* (*Node Display setup*)



When the marked species are now listed in the main ARB window it will look like the picture below:



4/ Do not forget to save your database at *File* → *Save whole database as...* 

If you have any questions or doubts, please do not hesitate contacting with the LTP team at ltp@imedea.uib-csic.es